

SW RTF®

EREMA filter systems for thermoplastics



Melt filtration.

The right system for all requirements.

EREMA melt filters meet the very highest quality standards and stand out through their robustness, high degree of automation and high-performance availability. **The right system with the right size and the right filtration fineness is available for all needs, depending on the field of application and the throughput range.**







Fields of application for EREMA partial area backflush filter systems

Recycling

- Manages peaks in contamination
- Improves homogenisation

Fibre production

- Ultrafine filtration at moderate pressure levels
- Dramatic increase in service life for spin pack units

Blown film and flat film production

- Fully automatic filtration without interrupting production
- Effective filtering of gel-type particles

Pipe production

- Fully automatic filtration without interrupting production
- Reduces costs by allowing higher levels of recycled material to be used

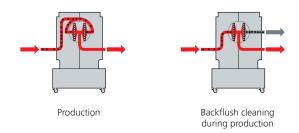
Repellets/Masterbatch

- High grain uniformity even during backflushing
- Improves homogenisation

EREMA SW 2/RTF

Semi-continuous backflush filter with one carrier piston (2 screens) for lightly contaminated polymers.

1 carrier piston (2 screens)				
Systems available	Ø screen	Active total screen area		
SW 2/104 RTF	104 mm	170 cm ²		
SW 2/134 RTF	134 mm	282 cm ²		
SW 2/170 RTF	170 mm	454 cm ²		
SW 2/250 RTF	250 mm	982 cm ²		



•

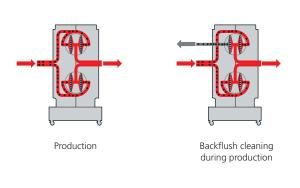
 \bullet \circ

00

EREMA SW 4/RTF

Continuous partial area backflush filter with two carrier pistons (4 screens) for medium contaminated polymers. Low pressure differences when backflushing or changing screens.

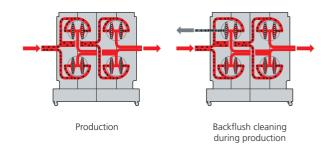
2 carrier pistons (4 screens)					
Systems available	Ø screen	Active total screen area			
SW 4/82 RTF	82 mm	211 cm ²			
SW 4/104 RTF	104 mm	340 cm ²			
SW 4/134 RTF	134 mm	564 cm ²			
SW 4/170 RTF	170 mm	907 cm ²			
SW 4/215 RTF	215 mm	1452 cm ²			
SW 4/250 RTF	250 mm	1963 cm ²			



EREMA SW 8/RTF

Continuous partial area backflush filter with four carrier pistons (8 screens) for heavily contaminated polymers. Very low pressure differences when backflushing or changing screens.

4 carrier pistons (8 screens)				
		Active total		
Systems available	Ø screen	screen area		
SW 8/104 RTF	104 mm	680 cm ²		
SW 8/134 RTF	134 mm	1128 cm ²		
SW 8/170 RTF	170 mm	1814 cm ²		
SW 8/215 RTF	215 mm	2904 cm ²		
SW 8/250 RTF	250 mm	3926 cm ²		



•000

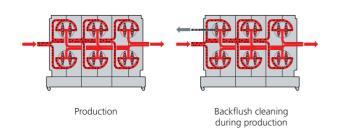
0000

00000 00000

EREMA SW 12/RTF

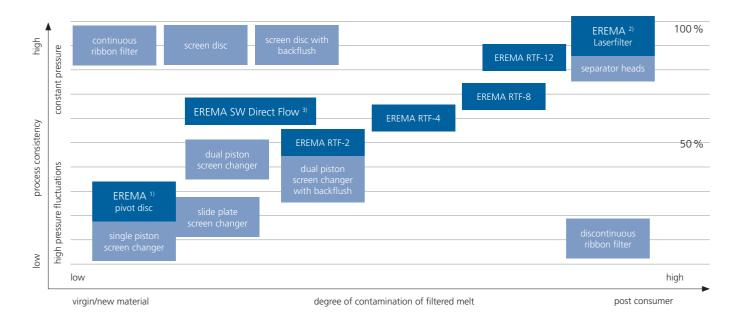
Continuous partial area backflush filter with six carrier pistons (12 screens) for heavily contaminated polymers. Extremely low pressure differences when backflushing or changing screens.

6 carrier pistons (12 screens)				
Systems available	Ø screen	Active total screen area		
SW 12/170 RTF	170 mm	2721 cm ²		
SW 12/215 RTF	215 mm	4357 cm ²		
SW 12/170 RTF	250 mm	5890 cm ²		



Which filter system for which application?

The diagram shows applications for different conventional filter systems with reference to the two main parameters: process consistency (pressure consistency) and filtration capacity (level of contamination of the melt).



- 1) The EREMA pivot disc is suitable as safety filtration for clean polymer melts. Systems available: CL 104 (85 cm² active screen area), CL 120 (113 cm² active screen area)
- 2) The **EREMA Laserfilter** is suitable for very high filtering capacity. Ideal for contaminants such as paper, wood, aluminium, copper etc. Please ask for the individual folder!



Technical benefits

- Large active overall screen surface enables the processing of both high levels of contamination and surge contaminants in the melt
- Partial area backflushing with high cleaning efficiency through backflushing of individual screens
- Two opposing screens per carrier piston for balanced pressure distribution
- Lowest possible pressure fluctuations during screen change and backflushing

Economic benefits

- Fully automatic, efficient and reliable backflushing mechanism for maximum screen service life, long screen change intervals and reduced screening costs
- Less labour required thanks to automatic backflush control
- · High end product quality
- Low melt loss

specialist in plastic

Headquarters & Production Facilities

EREMA Engineering Recycling Maschinen und Anlagen Ges.m.b.H. Unterfeldstraße 3 / A-4052 Ansfelden / Austria Phone: +43 (0)732/31 90-0 / Fax: -23 erema@erema.at / www.erema.com

Subsidiaries

EREMA NORTH AMERICA INC. 23 Old Right Road - Unit#2 / Ipswich, MA 01938 / USA Phone: +1 978 356-3771 / Fax: -9003 erema@erema.net / www.erema.net

EREMA Shanghai Office
Room 1009 / Tomson Financial Building
710 Dong Fang Road / Pudong / Shanghai China (200122)
Phone: +86 21 6876-6201, -6204 / Fax: -6203
erema@erema.com.cn / www.erema.com

OOO EREMA

Business Park "Rumyancevo", Building A, Entrance 4, 4th floor, office 413A / 2, 142784 Moscow, Russia Phone: +7 495 9848839 Fax: +43 732 3190-71

More questions?

We would be pleased to answer them! Your EREMA advisor will be pleased to attend to your request personally and quickly. If you are interested in a demonstration or a test run with your specific material it would be a pleasure for us to make an appointment and welcome you to our EREMA Customer Centre at the head-

We look forward to seeing you at EREMA!

quarters in Ansfelden, near Linz in Austria.

For worldwide representatives please visit www.erema.at

Subject to technical modifications.

© EREMA Engineering Recycling Maschinen und Anlagen Ges.m.b.H.

SW RTF® EREMA filter systems for thermoplastics

English

